# E-MODULE DEVELOPMENT FOR THE SUBJECT OF MEASURING INSTRUMENTS AND MEASUREMENT IN ELECTRONICS ENGINEERING EDUCATION

Nuryake Fajaryati, Nurkhamid, Ponco Wali Pranoto, Muslikhin, Athika Dwi W

Department of Electronics Engineering Education, Faculty of Engineering, Yogyakarta State University Email: nuryake@uny.ac.id

# ABSTRACT

This study aims to develop an e-module as a medium of learning for the practice course of Measuring Instruments and Measurement in the Department of Electronics Engineering Education of Yogyakarta State University and to determine the feasibility of the e-module. This study employed a method of research and development. The development process was conducted through four phases by using the model of Lee and Owens which consisted of analysis phase, design phase, developing and implementation phase, as well as evaluation phase. The evaluation was conducted in several stages. Firstly, an alpha test for product validation was conducted by the experts on material and media. After that, a beta test was conducted by testing the product in small group users. The subjects of this study were the students of Electronics Engineering. The instruments used to collect the data were a validation sheet and questionnaires. The results of qualitative data were then modified into quantitative data with a range of 1 to 5, then they were converted with a rating scale to determine the feasibility of the medium. The results showed that based on the alpha test, the medium was in a very high quality. Meanwhile, in the beta test of the instructional aspect, in terms of material and evaluation and the multimedia aspect the e-module was respectively considered feasible and quite feasible. The four indicators namely text, image, animation and video were all generally considered feasible. In terms of usage aspect, the emodule was considered feasible where its two indicators, namely instructions and navigation, were generally regarded as very feasible by all respondents.

Keywords: e-module, flipbook, innovative learning

## **INTRODUCTION**

The short term vision of Faculty of Engineering of Yogyakarta State University is to produce professional educational Bachelor and Diploma graduates in the technology and vocational fields based on piety, self-reliance, and intellectuality in accordance with the science demands of and technology development in the global era. Therefore, improving the quality of learning process becomes a necessity and an obligation of each department including the Department of Electronics Engineering Education. One of the efforts to improve the quality is by optimizing the component of learning resources abequipment in the learning process, both in theory and practice. The practice course of Measuring Instruments and Measurement is one of the compulsory subjects taken by students majoring in Bachelor degree of Electronics

Engineering Education and Diploma degree of Electronics Engineering.

The fact in the field showed that instructional media used in the practical subject of Measuring Instruments and Measurement were still conventional. It makes the students difficult to learn the material, especially when they are still in the early semesters and they are not accustomed to doing laboratory activities, such as those who are not graduated from vocational high schools who were not familiar with a wide variety of electronic equipments. Therefore, innovative learning media that facilitate students in learning are required. One of them is an e-module with flipbook method. Besides, Suarsana (2013: 2) stated that in modern education, lecturers need to integrate Information and Communication Technology (ICT) in learning process. ICT should not only become object that must be learned but it should be integrated in the learning process. The integration of ICT in daily life has given many changes including in the education field (Herry, 2013). Nurchali in Suarsana (2013: 2) exemplify by using computer in learning process may give learning experiences, improve motivation, also develop the student's ability in ICT. Using e-module is one way of integrating ICT in the learning process. By developing the e-module, it is expected that students can learn the material easily, effectively, and efficiently.

The model employed in developing the learning model was the development model of Lee and Owens. It consists of four stages namely (a) assessment/analysis phase, (b) design phase. (c) development and implementation phase and d) evaluation phase 2004). Developing (Lee and Owens, instructional media in the form of flipbook emodule by employing Lee and Owens model is a creative and innovative idea to motivate the students, enhance their understanding as well as improve the learning outcome.

A medium is regarded as a learning medium when it provides information for learning purposes. Brigs in Rusman (2009: 151) stated that instructional medium is the physical means of conveying instructional content. In addition, Rusman (2012: 160) stated that learning medium is a technology that convey messages for learning purposes. Thus, it can be concluded that media are instruments to simplify the delivery process of content and information of the materials.

To achieve successful teaching and learning process, the roles of teaching methods and aids are very significant. They usually mentioned as learning media, will determine the success of the learning process. In this study, the developed learning medium is a flipbook emodule. E-module can be defined as a digitalized module created in an interactive way. It can also be regarded as a medium for independent learning because it is equipped with self-study guides. Unlike the usual modules, this digitalized e-module does not only contain word and pdf materials but it also presents videos and animations to enable users learn actively.

According to Directorate General for Quality Improvement of Teachers and Education Personnel (PMPTK, 2008: 3 - 5), a module is considered as good and attractive if it meets the following characteristics: Firstly, Self Instructional; through the modules, users or learners are Gable to study by themselves and do not depend on others' help. To fulfill the self-instructional character, the module should; (a) contain clearly defined objectives, (b) present learning materials in small/specific units to make it easier to learn thoroughly, (c) provide examples and illustrations to support the clarity of the learning materials, (d) provide exercise/ questions, tasks which allow users to respond and measure their level of mastery, (e) be contextual, which means the materials or tasks presented are associated with the atmosphere or the environment of the users, (f) use simple but communicative language, (g) present a summary of the learning materials, (h) provide assessment instruments/ assessment, which allows the users to do self assessment, (i) there is an instrument that can be used to measure or evaluate the level of mastery of the material, (j) provide feedbacks on the assessment, so users know the level of mastery of the material, and (k) provide information about the sources of enrichment or references that support the learning material.

Secondly, self contained which means all the learning materials of one competency or sub competency unit are available in the module as a whole. The aim of this concept is to give learners the opportunity to learn the materials completely because they have been packed into one unified whole. If the materials of one unit need to be divided, it should be conducted carefully based on competencies that should be mastered; (3) Stand Alone, which means the modules developed do not depend on any other media or should not be used together with other instructional media; (4) Adaptive; the module should be very adaptive to cope with the advance of science and technology. A module is considered adaptive if it can adjust to the development of science and technology and is flexible (up to date). In addition, the content should be able to be used up to a certain period; (5) User Friendly which means each presented instruction and information is helpful and friendly to the users, including the users' convenience in responding and accessing the content. Using simple language which is easy to understand and employing common terms. Therefore, to achieve such a high-quality emodule, it should be developed by fulfilling those characteristics. The interactive and interesting e-module will help learners understand the materials.

The developed e-module was equipped with flipbook. Basically, flipbook is a form of simple animations generated by opening the pages quickly. However, along with the development of information technology, this flipbook idea was adopted and used in the manufacture of digital books which enable them to be opened and inverted like a regular book. Flipbook is similar to an e-book. However, when e-book is a digital book that has monotonous look of texts and images, flipbook is equipped with animations, videos and quizzes that make it more attractive and interactive.

Measuring Instruments and Measurement is a practical subject that concerns about instrumentation and measurement. It is one of the basic competencies to be mastered by the students of the Electronics Engineering Education. Therefore, understanding and mastery of the practical materials are very important for them since the knowledge and the skills will be applied in other courses. The instruments studied in this course include multimeter, amperemeter, voltmeter, oscillo scope and AFG. The students also learn about calibration of electrical basic measuring instruments and changing the measurement function and limit.

Based on the objectives above, it was crucial to develop an interactive learning medium to improve the students' achievement. Therefore, an e-module with flipbook as an instructional medium on the practical subject of Measuring Instrument and Measurement was developed.

### **METHODS**

This study is categorized as research and development with four phases of development process referring to the model of Lee and Owens. The phases conducted in developing the learning module is presented in Figure 1.

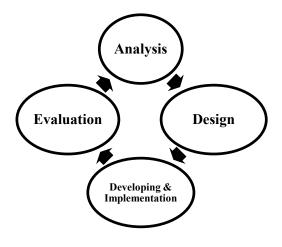


Figure 1. The Development Model (Source: Lee and Owens, 2004)

The media developed in this study was a flipbook application program with the following specifications shown in Table 1.

Table 1. Product Specifications and Requirements

Component	Information	
Navigation	Animation operational	
	standard/video display (play,	
	stop, pause, rewind, back)	
File Type	Html (mozila firefox, google	
	chrome), executable.	
Display	Dual page or function one page	
	with zoom in	
Animation	Swf	
Video	Mpeg, flv	
Audio	Standart audio (mp3, wav)	
Picture	Jpeg , pdf	
Other	Find document, go next page,	
Features	single file exe and portable	

Alfa and beta testing were conducted in this study to ensure that the e-module is able to answer the formulated problems. The Alpha test aimed to test the feasibility of the product was done by the experts of media and materials. The input from the experts was used as the basis of revision and improvement before the product was tested on the limited subjects. The experts appointed in the alpha test consisted of an expert on instructional media and an expert on Measuring Instrument and Measurement practice course. Meanwhile, the beta test was conducted on students who were divided into three categories: potential users, average users, and slow learner users. The grouping was based on their scores and GPA. The students assessed the e-module and the results would be the basis of the next revision and improvement. This study used two kinds of questionnaires to collect the data: (a) а questionnaire administered in the alpha test; and (b) a questionnaire administered in the beta test. The detailed explanation about both questionnaires is presented in Table 2, Table 3 and Table 4.

 Table 2. The Content Outline of the Alpha Test

 Instrument (Material Aspect)

11150	unient (Material Aspect)	<b>D</b> : 0
Aspect	Indicator	Point of
Inspect		Statement
	Compliance with the	1, 2, 3
	learning purpose	
	Accuracy of the materials	4, 5, 6, 7,
Content		8,9
	Supporting learning	10, 11,
Feasibility	materials	12, 13,
		14, 15
	Latest materials	16, 17,
		18
	Technique of presentation	19, 20
	Presentation support	21,
		22,23,
Presentation Feasibility		24, 25,
		26
	Instructional presentation	27
	Presentation completeness	28, 29,
	1	30
	Simple and direct	31, 32,
		33
	Comunicative	34, 35
	Interactive	36, 37
Language	Fit for students' level of	38, 39
	development	,
	Ordered and coherent	40, 41
	Using terminology,	42,43
	symbols, or icons	,
	<i>, ,</i>	

Table 3. The Content Outline of the Alpha Te	st
Instrument (Aspect of Media)	

Aspect	Indicator	Point
	Easy-to-read text	1
	Font selection and size	2
Display	Color proportion	3
	Layout proportion	4
	Background Selection	5
	Images which fit to the	6
	materials	
	Text colors which match	7
Content	to the materials	
Coherence	Suitability of the	8
Concretence	animations and the	
	materials	
	The order of material	10
	presentation	
Visual	Instructions	11,12
	Comunicative visual	12,13
Comunication	aspect	
Comunication	Simple and attractive	14,15,1
	look	6

Nuryake Fajaryati et al., E-Module Development for The Subject of Measuring Instruments and Measurement in Electronics Engineering Education 195

Aspect	Indicator	Point	
	Material	1,2,3	
Instructional	Evaluation	4,5,6	
	Text	7,8,9,10	
Multimedia	Image	11,12,13	
Munimedia	Animation	14,15	
	Video	16,17,18	
	Guidance	19,20	
Usage	Navigation	21,22,23	

 Table 4. Content Outline for Beta Test Instrument

The data were analysed with quantitative descriptive to determine the feasibility of the medium related to its function. The questionnaire provided five alternative options for the respondents to give feedbacks. The scores were classified into five categories. They were very high, high, low, and very low with the scores of 5, 4, 3, 2, and 1 respectively. The scores were then converted into values in the scale of 5 by referring to Table 5 quoted from Sukardjo (2005: 55) as follows:

rable 5. The value conversion in the beate of 5	Table 5.	The	Value	Conversion	in	the	Scale	of 5
---	----------	-----	-------	------------	----	-----	-------	------

Interval Scores	Grade	Category
X >IM + 1,8 ISD	А	Very high
$IM + 0,6 ISD < X \le IM + 1,8 ISD$	В	High
$IM - 0.6 ISD < X \le IM + 0.6 ISD$	С	Moderate
$IM - 1.8 ISD \le X \le IM - 0.6 ISD$	D	Low
$X \le IM - 1,8 ISD$	E	Very low

Where:

X = actual score (empirical)

IM = the ideal mean, calculated by using the following formula:

IM =  $\frac{1}{2}$  {ideal maximum score + ideal minimum score}

ISD = ideal standard deviation, was determined by the formula:

ISD = 1/6 {ideal maximum score - ideal minimum score}

The scale above shows that the ideal maximum score is 5 and the ideal minimum score is 1, so the calculation of IM and ISD is as follows:

 $IM = \frac{1}{2}(5+1) = 3$ 

$$ISD = 1/6 (5-1) = 0.67$$
 (ii)

Under these provisions, the result of scale 5 calculation can be seen in Table 6 below:

1141	12(3 +	1)	5	(1)

Table 6. Qualitative to Quantitative Data Conversion (Scale 5)							
		Score					
Scale	Criteria						
		Calculation	Result				
5	Very high	$X > 3 + (1,8 \ge 0,67)$	X > 4,2				
4	High	$3 + (0,6x0,67) < X \le 3 + (1,8x0,67)$	$3,4 < X \le 4,2$				
3	Moderate	$3 - (0,6x0,67) < X \le 3 + (0,6x0,67)$	$2,6 < X \le 3,4$				
2	Low	$3 - (1,8x0,67) < X \le 3 - (0,6x0,67)$	$1,8 < X \le 2,6$				
1	Very low	$X \le 3 - (1,8x0,67)$	$X \le 1,8$				

(i)

In order to obtain the average score of the product assessment, the formula was:

$$X_{i} = \frac{\sum X}{\sum a \times \sum n}$$
(iii)

Where Xi,  $\sum x$ ,  $\sum a$ , and n are average score, total score, total of aspects observed, and total of respondents respectively.

#### **RESULTS AND DISCUSSION**

E-module development for the course of Measuring Instruments and Measurement in the Department of Electronics Engineering Education was designed in accordance with the basic competencies to be achieved in the practice course. The e-module was developed to help the students understand the instrumentation and measurement including voltmeter, multimeter, amperemeter, oscilloscope, AFG, calibration of electrical basic measuring instruments, and changing the measurement function and limit. The steps in doing the practical works as well as the feedback in learning a variety of instruments and measurements are explained in the emodule so that the objectives can be achieved and mistakes can be avoided. The e-module is equipped with images, videos, and animated simulations which support the respective competencies to be mastered. It was designed based on the practice course syllabus of Measuring Instruments and Measurement which consists of 12 competencies.

The e-module was developed using several softwares, namely Adobe Flash and Flipbook, then the product was validated by experts to test its feasibility in terms of media as well as material aspects. There were 4 experts as the respondents in this alpha test. The suggestions from the experts were then used as input for revising and improving the product before it was tested in limited subjects. The alpha test was also conducted in order to identify and minimize the weaknesses. The instrument of alpha test was needed to guarantee that the performance of the e-module being developed was valid. The results of the alpha test showed that the medium fulfilled 85% of quality aspect and 87% of media aspect. Thus, the feasibility level of the e-module could be categorized as very high.

After the product was considered feasible and passed the alpha test, the medium was then implemented for small group subjects or the users to be (beta test). The beta test was also improved the product before it is used by the real users. The beta test was conducted by students as the product users. In this case, the small group consisted of 42 selected students of Electronics Engineering Education. They conducted a practice course by using the emodule of Measuring Instrument and Measurement and then gave an assessment of the medium through a questionnaire.

The assessment reveals the following results: in terms of instructional aspect, 11.9% of the respondents stated that the e-module was very feasible; 47.62% of them considered it to be feasible; 23.81% of them stated that it was quite feasible; 7.14% of them classified it as less feasible; and 9.52% of them stated that it was not feasible. Specifically, in terms of materials, as shown in Figure 2, 7,14% of the respondents said that the e-module was very feasible; 47.62% of them considered it feasible; 15.29% of them regarded it quite feasible; 30.95% of them classified it less feasible; and no one claimed the e-module to be not feasible. Meanwhile, based on the evaluation indicator, 21.43% of the respondents said that the emodule was very feasible; 40.48% of them considered it feasible; 15.29% of them stated that it was quite feasible; 23.81% of them classified it less feasible; and no one claimed it to be not feasible. It can be concluded that based on the instructional aspect, in terms of material and evaluation, the e-module of Measuring Instruments and Measurement was categorized into feasible.

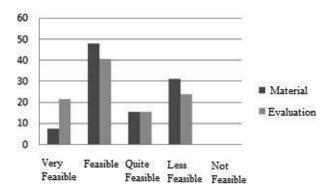


Figure 2. Beta Test Results on Two Indicators of Instructional Aspect

In terms of multimedia aspect, 14.29% of the respondents said that the e-module was very feasible; 26.19% of them considered it feasible; 30.95% of them stated that it was quite feasible; 11.9% of them classified it to be less feasible; and 16.67% of them categorized it not feasible.

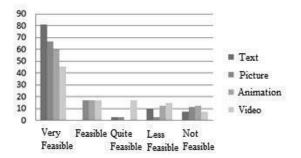


Figure 3. Beta Test Results on Four Indicators of Multimedia Aspect

As shown in Figure 3 in terms of text indicator, 80.95% of the respondents said that the e-module was very feasible; no one considered it feasible; 2.38% of them stated that it was quite feasible; 9.52% of them classified it less feasible; and 7.14% categorized it not feasible. In terms of picture indicator, 66.67% of the respondents said that the e-module was very feasible; 16.67% of them considered it feasible; 2.38% of them stated that it was quite feasible; 2.38% of them stated that it was quite feasible; 2.38% of them classified it less feasible; and 11% regarded it not feasible.

In terms of animation, 59.52% of the respondents said that the e-module was very feasible; 16.67% of them considered it feasible; no one claimed it to be quite feasible; and 11.9% of them classified it less feasible and the same number of respondents stated that it was not feasible. Based on the video indicator, 45.24% of the respondents said that the e-module was very feasible; the same number of respondents, 16.67% of them, claimed it to be feasible and less feasible; 14.29% of them

classified it less feasible; and 7.14% of them categorized it not feasible. It can be concluded that, generally, in terms of multimedia aspect with its four indicators namely text, images, animation and video, the respondents claimed that the e-module of Measuring Instruments and Measurement was feasible.

The numbers of respondents who considered the product very feasible, feasible, quite feasible, less feasible and not feasible were 9.52%, 38.1%, 28.57%, 11.9% and 14.29% respectively. As shown in Figure 4, in terms of instruction, 80.95% of the respondents said that the e-module was very feasible; no one considered it feasible and less feasible; 4.76% of them stated that it was quite feasible; and 14.29% of them classified it not feasible. Meanwhile, in terms of navigation, 90.45% of the respondents said that the e-module was very feasible; the same number of respondents, 2.38% of them, claimed it to be feasible, quite feasibe, and less feasible; and 7.14% of them categorized it not feasible. Thus, it can be concluded that in general, in terms of usage, the e-module of Measuring Instruments and Measurement was considered feasible where the indicators, navigation and instructions, were claimed very feasible by all respondents.

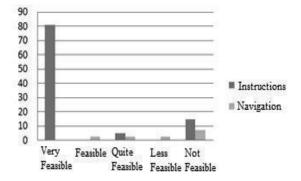


Figure 4. Beta Test Results on Both Aspects of the Use of Indicators

#### 198 Jurnal Pendidikan Teknologi dan Kejuruan, Volume 23, Nomor 2, Oktober 2016

Table 7. Results of Expert Ju	dgment				
Name	Expert 1				
Expertise					
Aspect of the test	Material				
Matarial Agnesita	Total Score	Maximum Score	Percentage	Information	
Material Aspects	186	210	88.57	Very good	
Content feasibility	78	90	86.7	Very good	
Presentation feasibility	57	60	96	Very good	
Language feasibility	51	60	85	Very good	
Name		Ex	pert 2		
Expertise			-		
Aspect of the test		Ma	aterial		
Matarial Agreets	Total Score	Maximum Score	Percentage	Information	
Material Aspects	171	210	81.42	Very good	
Content feasibility	71	90	78.9	Very good	
Presentation feasibility	51	60	85	Very good	
Language feasibility	49	60	81.7	Very good	
Name		Ex	pert 1		
Expertise					
Aspect of the test		Μ	Iedia		
Madia Associa	Total Score	Maximum Score	Percentage	Information	
Media Aspects	70	80	87.5	Very good	
Display	21	25	84	Very good	
Content coherence	22	25	88	Very good	
Visual communication	27	30	90	Very good	
Name	Expert 2				
Expertise			1		
Aspect of the test		Μ	Iedia		
Madia Associa	Total Score	Maximum Score	Percentage	Information	
Media Aspects	69	80	86.25	Very good	
Display	21	25	84	Very good	
Content coherence	21	25	84	Very good	
Visual communication	27	30	90	Very good	

#### Table7 Results of Expert Judgment

# **CONCLUSION**

In developing the e-module of Measuring Instruments and Measurement in the Department of Electronics Engineering Education, the content has been adjusted to the basic competencies to be achieved in the practice course. It was designed to help the students learn and understand instrumentation and measurement that include multimeter, amperemeter, voltmeter, oscilloscope, AFG, calibration of electrical basic measuring instruments. well changing as as the measurement function and limit. The e-module is also equipped with images, videos, and animated simulations which support the respective competencies to be mastered in this course. It was designed based on the practice course syllabus of Measuring Instruments and

Measurement which include 12 competencies. It was developed by employing some soft wares, such as Adobe Flash and Flipbook. As an instructional medium, the feasibility level of the e-module was categorized into very good by the experts on materials and media. The quality of materials and media gained the score of 85 and 87 respectively.

In the beta test of the instructional aspect, in terms of materials and evaluation and the multimedia aspect. the e-module was respectively considered feasible and quite feasible. The four indicators namely text, image, animation and video were all generally considered feasible. In terms of usage aspect, the e-module was considered feasible where its two indicators, namely instructions and navigation, were generally regarded as very feasible by all respondents.

Nuryake Fajaryati et al., E-Module Development for The Subject of Measuring Instruments and Measurement in Electronics Engineering Education 199

## REFERENCES

- Ditjen PMPTK. 2008. Penulisan Modul. Direktorat Tenaga Kependidikan. Jakarta: Ditjen PMPTK
- Herry Fitriyadi. 2013. Integrasi Teknologi Informasi Komunikasi dalam Pendidikan: Potensi Manfaat, MasyarakatBerbasis Pengetahuan, Pendidikan Nilai, Strategi Implementasi dan Pengembangan Profesional. Jurnal Pendidikan Teknologi dan Kejuruan Fakultas Teknik UNY. 21, 3. 269-284
- Lee, W. and Owens, D. L. 2004. *Multimedia* Based Instructional Design: Computer Based Training Web Based Training Distance Broadcast Training, Performance Based Solutions 2<sup>nd</sup> Ed. San Fransisco: Pfeiffer
- Rusman. 2009. Manajemen Kurikulum Seri Manajemen Sekolah Bermutu. Jakarta: PT Raja Grafindo Persada

- Rusman. 2012. Belajar dan Pembelajaran Berbasis Komputer: Mengembangkan Profesionalisme Guru Abad 21.Bandung: Penerbit Alfabeta
- Putu Sudira. 2011. Kurikulum dan Pembelajaran Pendidikan dan Pelatihan Vokasi Menyongsong Skill Masa Depan. Makalah Pengembangan Kurikulum. Bali: Politeknik Negeri Bali
- Sadiman, A. S. 2009. Media Pendidikan: *Pengertian, Pengembangan dan Pemanfaatannya*. Jakarta: PT Raja Grafindo Persada.
- Suarsana, Mahayukti. 2013. Pengembangan E-Modul Berorientasi Pemecahan Masalah untuk Meningkatkan Keterampilan Berpikir Kritis Mahasiswa. *Jurnal Pendidikan Indonesia*, 2, 2. 264.
- Sukardjo. 2005. *Desain Pembelajaran: Evaluasi Pembelajaran*. Handout Graduate Program of YSU